

Figure 1. GPC versus CCTBA supply time.

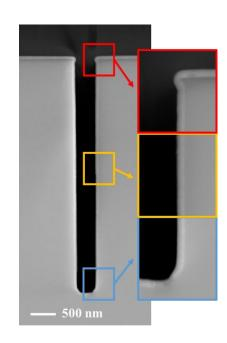


Figure 2. The SEM image of Co film on trench structure.

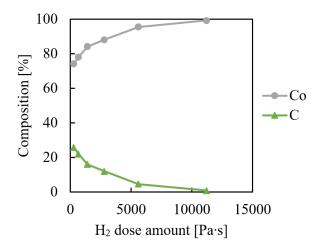


Figure 3. Co film composition versus H<sub>2</sub> dose amount.

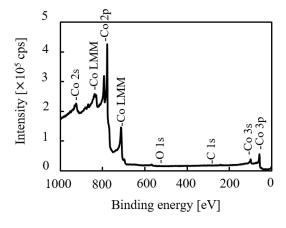


Figure 4. The XPS spectrum of Co film.

## Reference

[1] J.P. Klesko, M.M. Kerrigan, and C.H. Winter, *Chem. Mater.* 28, 700 (2016).